



Discrete Event Simulation

Tecniche di Programmazione – A.A. 2021/2022

Strategy

- Decision makers need to evaluate beforehand the impact of a strategic or tactical move
- But some process are just "too complex"
 - Mathematical models is too abstract
 - Building real systems with multiple configurations is too expensive
- \Rightarrow Simulation is a good compromise



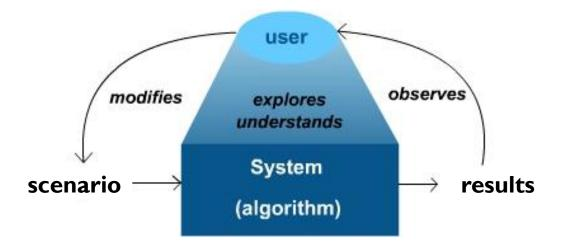
Simulation

Simulation is the process of designing a model of a real system and conducting experiments with this model for the purpose either of understanding the behavior of the system or of evaluating various strategies (within the limits imposed by a criterion or set of criteria) for the operation of a system

– Shannon

What-if analysis

- A data-intensive simulation whose goal is to inspect the behavior of a complex system under some given hypotheses (called "scenarios")
- What-if analysis ≠ Forecasting



Disadvantages

- Simulation can be expensive and time consuming
- Each model is unique
- Managers must choose solutions they want to try in scenarios
- Overfitting vs. non-repeatability

Simulation tools

Spreadsheets

- Excel
- Calc
- Numbers

Ad-hoc

- Applix TMI
- Powersim
- QlikView
- SAP BPS
- SAS Forecast S.

• • • •

Simulation tools

Write your own simulator!

- from scratch
- ▶ in Java



Taxonomy

- Deterministic or Stochastic
 - Does the model contain stochastic components?

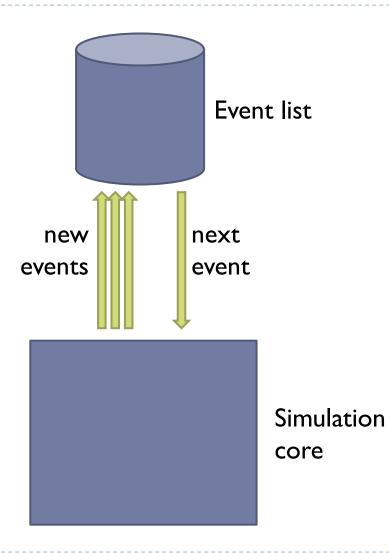
Static or Dynamic

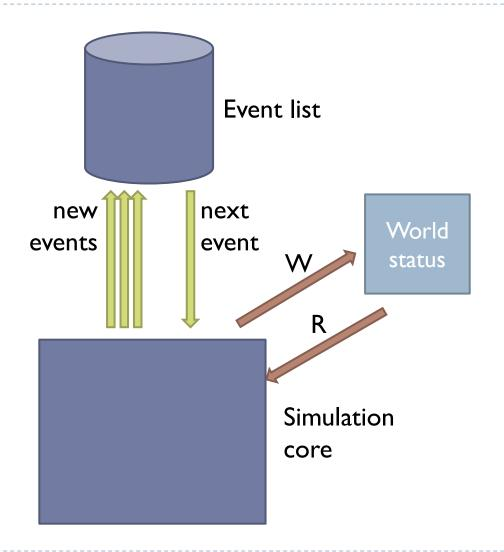
Is time a significant variable?

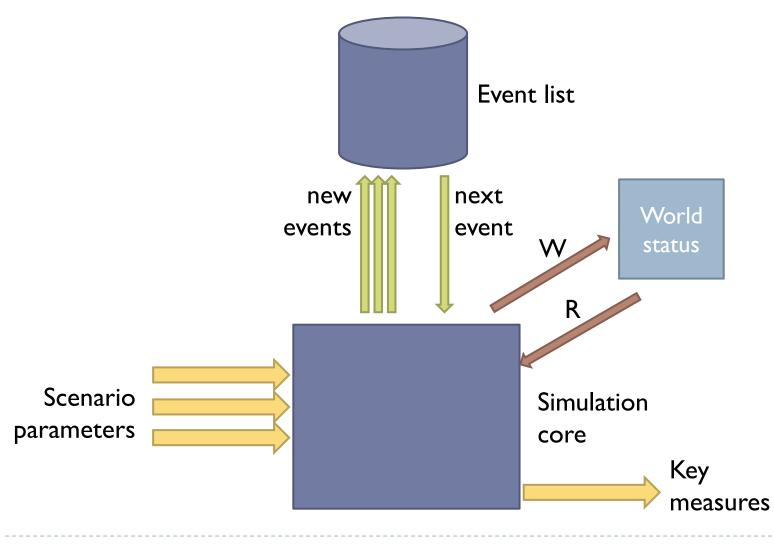
Continuous or Discrete

Does the system state evolve continuously or only at discrete points in time?

- Discrete event simulation is dynamic and discrete
- It can be either deterministic or stochastic
- Changes in state of the model occur at discrete points in time
- The model maintains a list of events ("event list")
 - At each step, the scheduled event with the lowest time gets processed (i.e., the event list is a *priority queue*)
 - > The event is processed, new events are scheduled



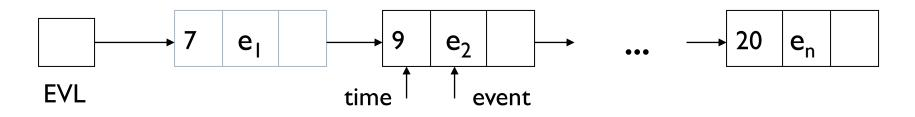




The event list

An event contains at least two fields of information

- time of occurrence (timestamp): time when the event should happen (in the "simulated future")
- what the event represents (a type attribute, or a subclass)

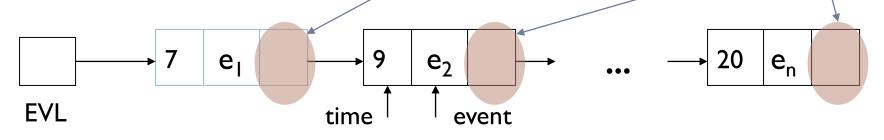


- Simulation terminates when the event list is empty
- Conceptually endless simulations, like weather, terminate at some arbitrary time

The event list

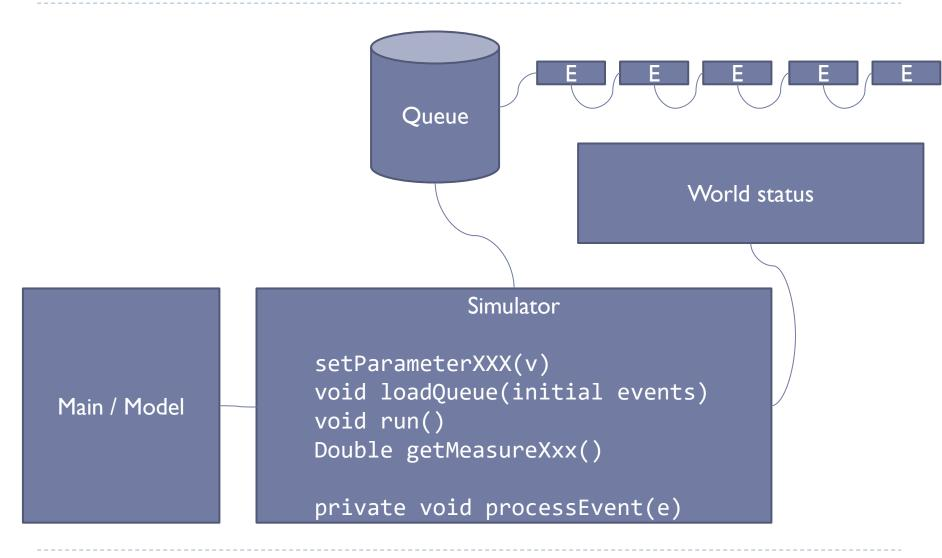
An event contains at least two fields of information

- time of occurrence (timestamp): tir happen (in the "simulated future")
 May have additional data
- what the event represents (a type a



- Simulation terminates when the event list is empty
- Conceptually endless simulations, like weather, terminate at some arbitrary time

Simulator architecture



World Status

- A set of variables / collections / graphs / ... that represent the current state (the *present*) of the simulation
- The simulation makes the world status evolve, through a series of events
- The world status may influence / constrain how the events are processed
- The world status includes the measures of interest.

General behavior: Simulator

- setParameterXXX: defines the simulation strategy and parameters, and initializes the World Status
 - Can also be in the Simulator constructor
- loadQueue: defines the initial contents of the simulation queue, at time zero
- run: executes the simulation loop
 - extract an event from the queue
 - > processEvent(e)
- getMeasureXXX: allows to access the results of the simulated variables, after the completion of the loop

processEvent(e)

- Analyzes e.getType()
- Depending on:
 - The simulation parameters (constants) and strategy
 - The type of event
 - The value(s) associated with the event
 - The current world status
- It performs actions:
 - (Optional) updates the current world status
 - (Optional) generates and inserts new events (in the future)
 - (Optional) updates the measures of interest

Handling time

Synchronous

- Events (all/most/some) correspond to the passing of time
 - Easy to generate systematically (all at the beginning, or each one generates the next)
- When a new day/hour/months ticks, something needs to be done
- May be intermixed by other events, at arbitrary times

Asyncronous

- Something happens in the simulated world
- May happen at any time instant
- The simulated time will «jump» to the nearest interesting event

Handling Randomness

Deterministic

- All actions are purely deterministic (initial events, event processing)
- Repeating the simulation, with equal parameters, will yield the same result. Always.

Stochastic

- Random initial events (times, values, types)
- Randomness in event processing (eg. in 10% of the cases simulate a fault)
- Repeating the simulation will yield different measures
- Simulation should be repeated and the measures should be averaged



Example 1

Discrete Event Simulation

Example: Car Sharing

• We want to simulate a deposit of shared cars.

- Initially we have NC cars
- A new client comes every T_IN minutes
 - If there are available cars, he lends one car, for a duration of T_TRAVEL minutes
 - If there are no cars, he is a dissatisfied client
- Compute the number of dissatisfied clients, at the end of the day, as a function of NC.
- T_IN = 10 minutes
- T_TRAVEL = random (1 hour, 2 hours, 3 hours)

Simulator data

Events

- Client arrives
- Client returns car

World model

- Number of total cars
- Number of available cars
- Number of clients served
- Number of dissatisfied clients

Variants

- Remember "who" is the client, at return time
- Model different kinds of cars (A, B, C).
 - A client wants one kind of car, but he may accept a "better" car (cost for the company)
- Model different car rental locations
 - A car is taken at location "x" and returned at location "y"



Example 2

Discrete Event Simulation

Example: Emergency

- We simulate the behavior of an Emergency department in an hospital.
- The department in organized in two sections
 - A single Triage, where patients are received, quickly examined, and assigned a severity code
 - A number NS of doctor studios, that operate in parallel. Each doctor will receive the next patient, act on him, and then release him
 - The severity code gives priority in accessing the doctors.
 Patients with the same severity, will be called in arrival order.

Severity codes

WHITE: not urgent, may wait without problems

After WHITE_TIMEOUT, if not served, goes home

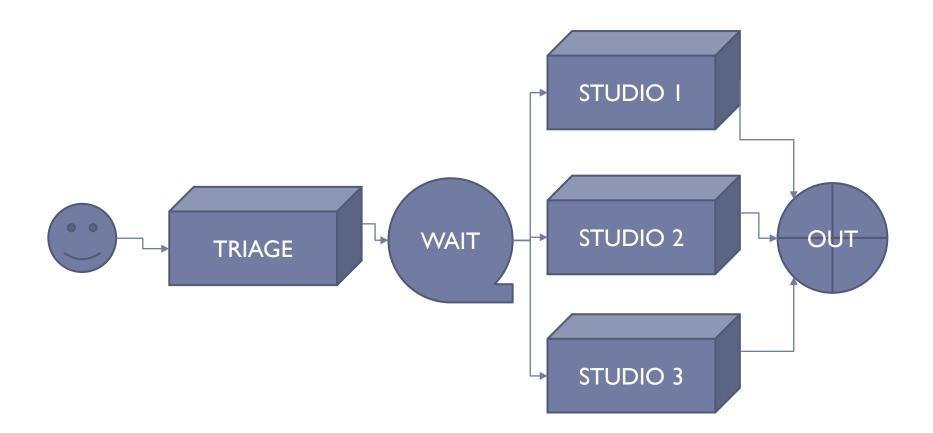
YELLOW: serious but not urgent

- After YELLOW_TIMEOUT, if not served, becomes RED
- RED: serious and urgent, risking life, must be served as soon as possible
 - After RED_TIMEOUT, if not served, becomes BLACK
- BLACK: dead. No need to be served.

Timing

Phase	Required time	Example
Triage	DURATION_TRIAGE	5 minutes
Handling a White patient	DURATION_WHITE	10 minutes
Handling a Yellow patient	DURATION_YELLOW	15 minutes
Handling a Red patient	DURATION_RED	30 minutes
Handling a Black patient	N/A	not needed

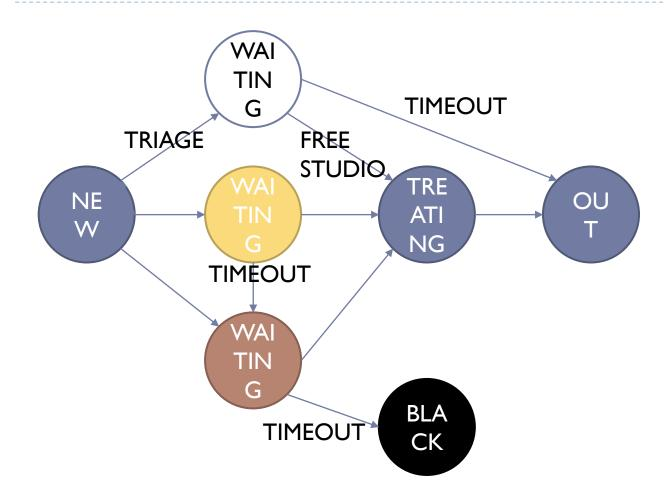
Patients workflow



World Model

- Collection of patients
- For each patient:
 - Patient status

Evolution of patient status



Simulation goals

Input

- Parameter: NS
- Initial events:
 - NP patients
 - arriving every T_ARRIVAL minutes
 - with a round-robin severity
 (white/yellow/red/white/...)
- Simulate from 8:00 to 20:00

Output

- Number of patients dismissed
- Number of patients that abandoned
- Number of patients dead

Randomizing

- Input arrival times every T_ARRIVAL ± random%
- Input severity probabilities (PROB_WHITE, PROB_YELLOW, PROB_RED)
- Variable processing time (DURATION_TRIAGE, DURATION_WHITE, DURATION_YELLOW, DURATION_RED ± random%)
- Etc...

Licenza d'uso

- Queste diapositive sono distribuite con licenza Creative Commons "Attribuzione - Non commerciale - Condividi allo stesso modo (CC BY-NC-SA)"
- Sei libero:
 - di riprodurre, distribuire, comunicare al pubblico, esporre in pubblico, rappresentare, eseguire e recitare quest'opera
 - di modificare quest'opera
- Alle seguenti condizioni:
 - Attribuzione Devi attribuire la paternità dell'opera agli autori originali e in modo tale da non suggerire che essi avallino te o il modo i cui tu usi l'opera.
 - **Non commerciale** Non puoi usare quest'opera per fini commerciali.
 - Condividi allo stesso modo Se alteri o trasformi quest'opera, o se la usi per crearne un'altra, puoi distribuire l'opera risultante solo con un licenza identica o equivalente a questa.
- http://creativecommons.org/licenses/by-nc-sa/3.0/



