
Git & GitHub

QUICK INTRODUCTION

Introduction to Git as a version control system: concepts, main features and practical aspects.

Luigi De Russis and Fulvio Corno







Goal

- What is Revision Control?
- What is Git?
- What is GitHub?
- How to access Revision Control with Git and GitHub from within Eclipse?
- What are the Eclipse workflows useful in this course?

Version Control Systems

Record changes to a file or a set of files over time so that you can recall specific versions later

Three generations:

- 1. Local (RCS, SCCS)
- 2. Centralized (CVS, Subversion, Team Foundation Server)
- 3. Distributed (Git, Mercurial)

NOW

Repository



- place where you store all your work
- contains every version of your work that has ever existed
 - files
 - directories layout
 - history
- can be shared with the whole team

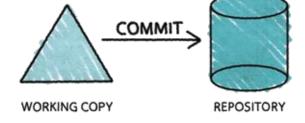
Working copy



- a snapshot of the repository used for... working
- the place where changes happens
- private, not shared with the team
- it also contains some metadata so that it can keep track of the state of things
 - has a file been modified?
 - is this file new?
 - has a file been deleted?

Commit

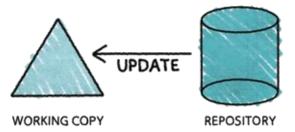
 the operation that modifies the repository



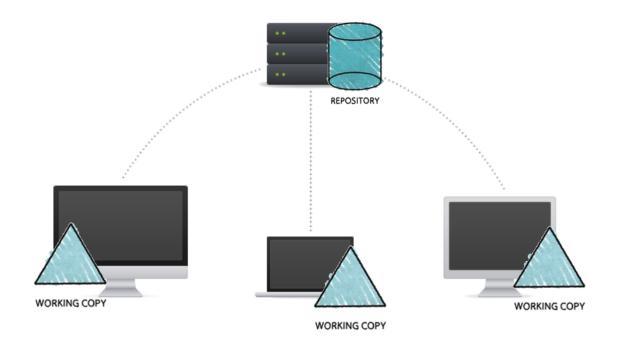
- atomically performed by modern version control tools
 - the integrity of the repository is ensured
- it is typical to provide a log message (or comment) when you commit
 - to explain the changes you have made
 - the message becomes part of the history of the repository

Update

- update the working copy
 with respect to the
 repository
 - apply changes from the repository
 - merge such changes with the ones you have made to your working copy, if necessary

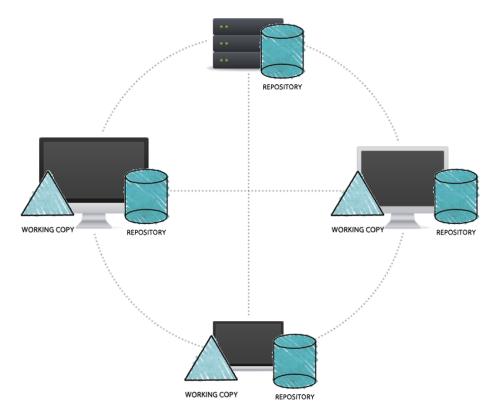


Centralized Version Control



- one central repository
- client-server relationship

Distributed Version Control

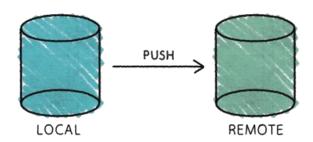


- clients and server have the full copy of the repository
 - local repositories 'clone' a remote repository
- it is possible to have more than one server

More Basic Concepts

Push

 copy changesets from a local repository instance to a remote one

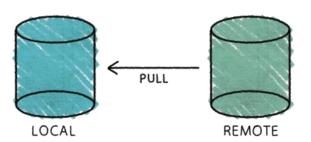


synchronization between two repository instances

More Basic Concepts

Pull

 copy changesets from a remote repository instance to a local one



synchronization between two repository instances

Introducing... Git

- Distributed Version Control System
- Born
 - on 2005 for the Linux kernel project
 - to be used via command line
- Website: http://git-scm.com
- Highlights:
 - free and open source
 - strong support for non-linear development
 - fully distributed
 - efficient handling of large projects
 - cryptographic authentication of history

Who uses Git?

































Getting started with Git

- Standard installations
 - http://git-scm.com/downloads
- Available for all the platform
- Git Graphical Applications
 - http://git-scm.com/downloads/guis
 - Suggestion: GitExtensions, SourceTree
- For this course, Git is
 - integrated in Eclipse (plugin "EGit")

Installing Git (outside Eclipse)

- Windows
 - download and install Git from http://git-scm.com/downloads
- Linux
 - check if it is already installed
 - open a terminal and type "git"
 - otherwise, install it from your package manager or via http://git-scm.com/downloads
- Mac
 - check if it is already installed
 - open a terminal and type "git"
 - otherwise, install it from http://git-scm.com/downloads

Hosted Git

- To have (at least) one remote repository
 - alternative: set up your own Git server!
- Most popular:
 - GitHub, https://github.com/
 - Bitbucket, https://bitbucket.org/
 - GitLab, https://about.gitlab.com/gitlab-com/
 - Sourceforge, http://sourceforge.net/
 - CodePlex (by Microsoft), https://www.codeplex.com/

GitHub



- Slightly different than other code-hosting sites
 - instead of being primarily based on the project, it is usercentric
 - social coding
- Owned by Microsoft
 - free account to host as many open source project as you want
 - free plans for students
 - https://education.github.com

Bitbucket



- Similar to GitHub
- Less used than GitHub, right now
- Mercurial support
- A commercial company
 - free private and public repositories for small team (up to 5 private collaborators)
 - charges for project involving bigger team
 - free for academia (also for students)
 - unlimited public and private repositories
 - unlimited users for single projects

GitHub Pages

- Website for your (GitHub) repository
 - https://pages.github.com/
- FAQ
 - https://help.github.com/categories/github-pages-basics/

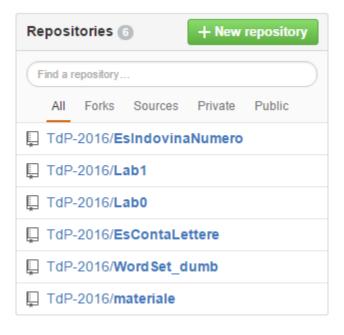
For Labs

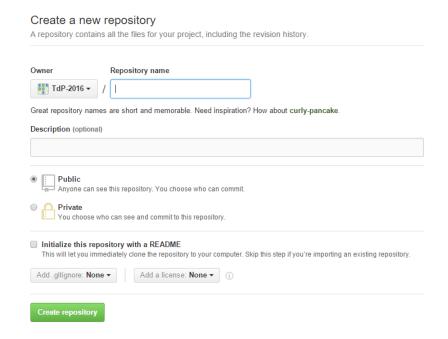
- Create a personal GitHub account
 - You will have "education" discounts if you use your
 University e-mail
 - https://education.github.com
- Try Git!
 - http://try.github.io/
 - 15 minutes tutorial

Workflow 1: "Create new project"

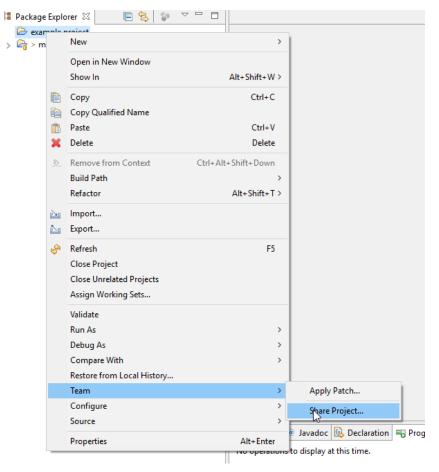
- 1. Create a project in Eclipse (normally, or using Maven Archetypes)
- 2. Create the local repository in Eclipse (Team | Share)
- 3. Create a new project in GitHub
- 4. Push changes (Team | Commit&push)

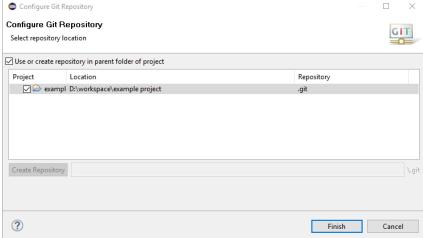
New Project on GitHub



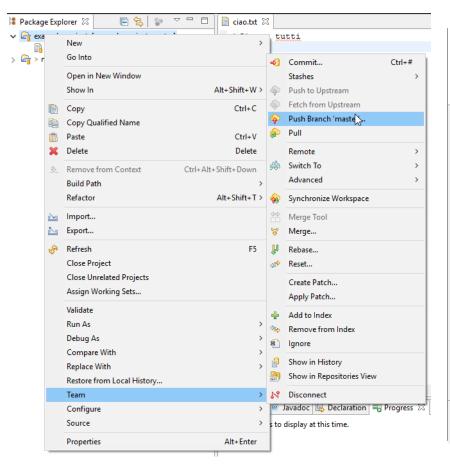


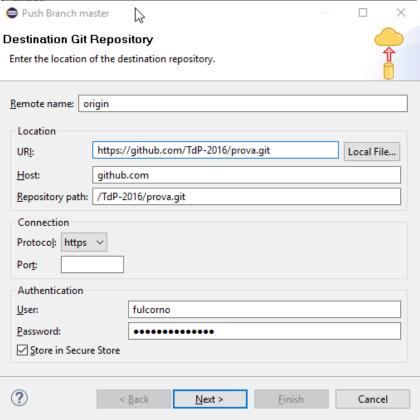
New repository in Eclipse





Add remote & push in Eclipse



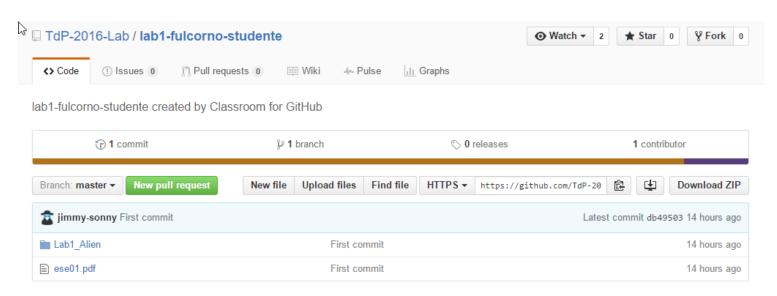


Workflow 2: "Work on a project"

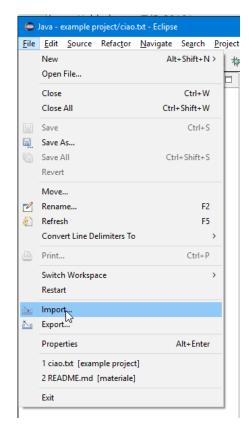
- 1. "Fork" the project in GitHub (you make a copy in your repository)
- 2. Clone your project in Eclipse
- 3. Work on the project
- 4. Commit and Push the changes

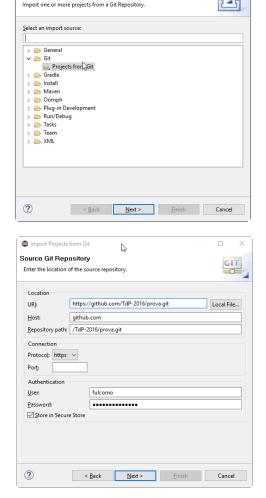
Forking

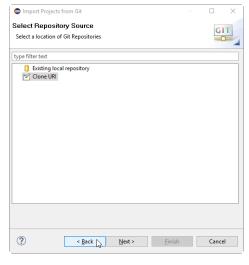
- "Fork" makes a private copy of some else's repository
 - For example, the Lab projects
- You may clone, work, and commit on this repository

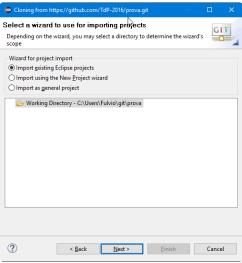


Cloning in Eclipse



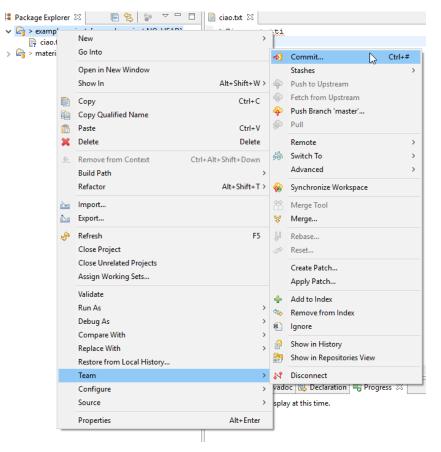


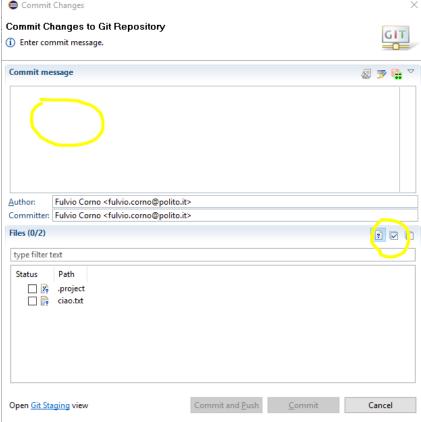




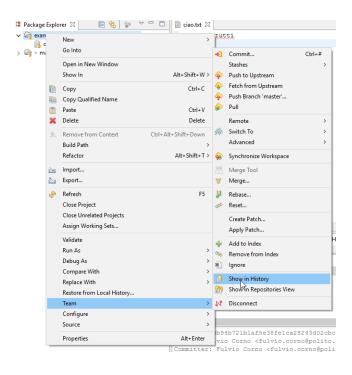
27

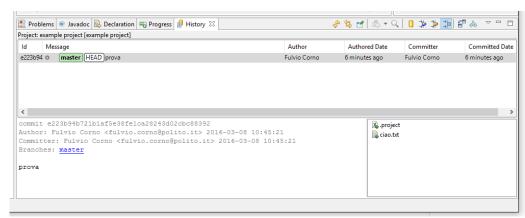
Commit in Eclipse



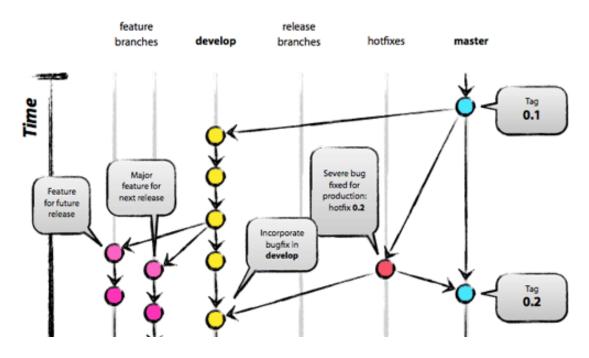


History in Eclipse





Tags and Branches in a Nutshell



- Local and remote
- Do not push automatically

[Image from http://nvie.com/posts/a-successful-git-branching-model/]

Branches... in brief

- used to develop features isolated from each other
- the master branch is the "default" branch when you create a repository
 - you should use other branches for development and merge them back to the master branch upon completion
- really lightweight in Git
- commands:
 - git branch [branch-name], create a new branch
 - git branch, lists all existing branches
 - git checkout [branch-name], switches to the selected branch
 - git branch -d [branch-name], removes the selected branch

Tags... in brief

- useful to mark release points
- two types:
 - lightweight
 - annotated (more complete)
- commands:
 - git tag, shows the available existing tags
 - git tag [tag-name], creates a lightweight tag
 - git tag -a [tag-name] -m [message], creates an annotated tag
 - tag show [tag-name], shows the tag data

References

- Git Reference
 - http://gitref.org/
- Git the simple guide
 - http://rogerdudler.github.io/git-guide/
- Git Documentation
 - http://git-scm.com/docs
- Pro Git (online book)
 - http://git-scm.com/book
- Version Control by Example (online book)
 - http://www.ericsink.com/vcbe/

References

- Try Git!
 - http://try.github.io/
- Various Git resources
 - https://help.github.com/articles/what-are-other-goodresources-for-learning-git-and-github
- A successful Git branching model
 - http://nvie.com/posts/a-successful-git-branching-model/
- Some Git (graphical) clients
 - http://git-scm.com/downloads/guis

License

- This work is licensed under the Creative Commons "Attribution-NonCommercial-ShareAlike Unported (CC BY-NC-SA 3,0)" License.
- You are free:
 - to Share to copy, distribute and transmit the work
 - to Remix to adapt the work
- Under the following conditions:
- Attribution You must attribute the work in the manner specified by the author or licensor (but not in any way that suggests that they endorse you or your use of the work).
- Noncommercial You may not use this work for commercial purposes.
- Share Alike If you alter, transform, or build upon this work, you may distribute the resulting work only under the same or similar license to this one.
- To view a copy of this license, visit http://creativecommons.org/license/by-nc-sa/3.0/